FISCAL YEAR 2026 BUDGET

GENERAL FUND

June 26, 2025 Special Work Session



Commission Goals & Priorities January 2025



- Review City Services
- Public Safety
- Community Development
- Communication/Education
- Legislative Process

City Manager Goals and Priorities March 2025

General

- Support Commission's Goals
- Continue to contribute and monitor the GMP to success.
- Maintain Executive Team support, training and development.
- Hire Deputy City Manager.
- Assist with CBA process.
- Prepare the city for increased, but moderate growth
- Support public safety focus

Tactical

- P&R operations
- Visiting departments
- Create an economic development officer position
- Resolve access issues to the WWTP with Calumet and BNSF
- Employee recruitment and retention
- Outline a facility plan for the Zellerbach Building



FY2026 Budget Arena



National Trends: Tight labor market, inflation pressures, moderate growth

State: BBER – Slow to modest growth, unemployment rate (2.7%), real estate "cooling", State Law changes from Legislative Session

City:

- Pending Tax Protest
- Revenue Forecast
- Use of Fund Balance since 2021
- Collective Bargaining Agreements (Active/Pending)
- General Fund Subsidy SAHBS Performance, Events

Legislative Impacts FY2026 and Beyond



SB 117	 Full 3-year average inflation % up to 4% 75% of newly taxable property for residential and commercial 40% of newly taxable property for industrial (10% reserve account) Effective FY2027 Full effect dependent on MTDOR administration
HB 231 & SB 542	 Tiered tax rates for residential and commercial Temporary tax rate structure for FY2026, full effect in FY2027 Floating mill will preserve City revenue One-time reset of voted levies (Library) Full effect dependent on MTDOR administration

FY2026 General Fund Drivers



Tax Protest	Approximately \$1,100,000 uncollected in FY2024. Approximately \$662,000 in FY2025. Anticipated to continue for 3 rd year, FY2026. Settlement percentage is unpredictable.
Library Mills	Return of 3.5 City mills to the General Fund. Used towards debt service on Fire Training Center improvements.
Personnel	New 2-year Collective Bargaining Agreements effective July 1, 2025. Not all have been finalized.
	Health insurance rates increased 5%, employee share increase from 15% to 20%. No increase to Permissive Medical Levy.
General Fund Subsidies	Additional subsidies needed for Aim High Big Sky Rec Center (\$100,000), outdoor swimming pools (\$80,000), and Civic Center Events (\$100,000)
Fund Balance	Revenues under expenses by \$647,845 \rightarrow use of fund balance in FY2026. 23.8% projected fund balance, 22% target. Legislative changes in FY2027.

Other General Fund Highlights



Above & Beyond requests for Fire Department - \$41,500 for PPE, fire hose and nozzle replacement, and SCBA safety testing

Funding for one general municipal election

Above & Beyond approval for watering parks and greenspace -\$91,479 due to water rate increase

Return of 3.5 City mills to the General Fund from the Library Debt service payment on loan to complete \$2,500,000 of improvements at Fire Training Center

SRO funding from Great Falls Public Schools towards additional 5th officer

Additional \$28,612 to fund the Equipment Revolving Schedule for police cars, fire, and parks vehicles

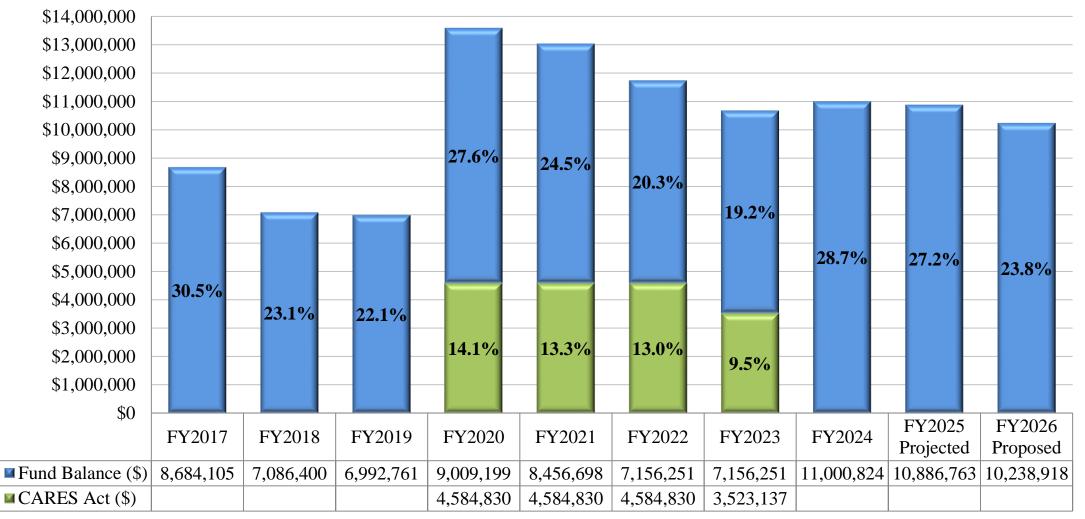
Decrease of \$100,000 to traffic fines revenue

\$50,000 in contingency for nuisance weeds and hazard removal

General Fund Fund Balance



22% Recommended Minimum Policy





General Fund Revenue Increases

General Fund Revenue Segment	FY2024 Increases	FY2025 Increases	FY2026 Increases	Estimated Household Impact
Newly Taxable Property	\$ 1,510,213 Protested: Approx. \$1,093,591	\$ 710,064	\$ 400,000 Estimated Amount not known until August	-
Inflationary Factor	\$ 446,080	\$ 562,520	\$ 448,822	\$100,000 Value - \$2.58 \$300,000 Value - \$7.74 \$600,000 Value - \$17.80
Permissive Medical Levy	\$ 353,043	\$ 317,544	\$ 0	_
Entitlement Share	\$ 311,446	\$ 319,522	\$ 87,666	-
Total Revenue Increases	\$ 2,620,782	\$ 1,909,650	\$ 936,488	-

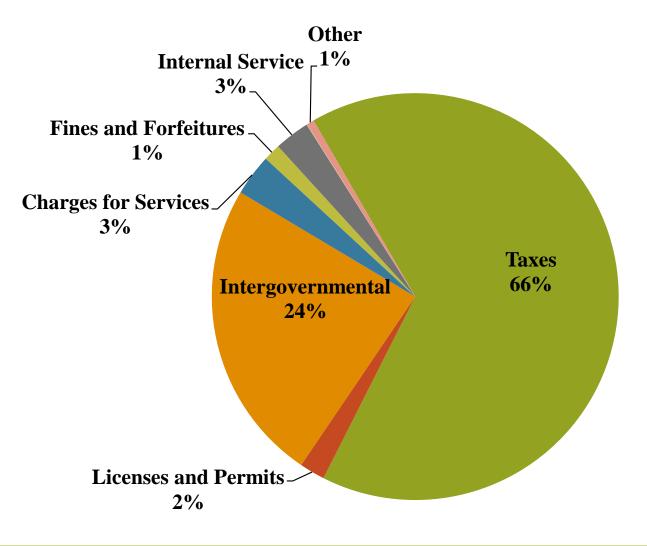


FY2026 Detail General Fund Revenue

		FY2025		FY2026		Increase		%
Revenues	Adopted		Proposed			(Decrease)		Change
Taxes	\$	26,018,186	\$	27,878,496		\$	1,860,310	7.15%
Licenses and Permits	\$	929,200	\$	857,200		\$	(72,000)	-7.75%
Intergovernmental	\$	10,116,751	\$	10,204,417		\$	87,666	0.87%
Charges for Services	\$	1,221,048	\$	1,400,423		\$	179,375	14.69%
Fines and Forfeitures	\$	680,000	\$	580,000		\$	(100,000)	-14.71%
Internal Service	\$	1,174,859	\$	1,189,147		\$	14,288	1.22%
Investment Income	\$	20,000	\$	20,000		\$	-	0.00%
Other	\$	210,250	\$	248,690		\$	38,440	18.28%
Total Revenue	\$	40,370,294	\$	42,378,373		\$	2,008,079	4.97%



FY2026 Detail General Fund Revenue



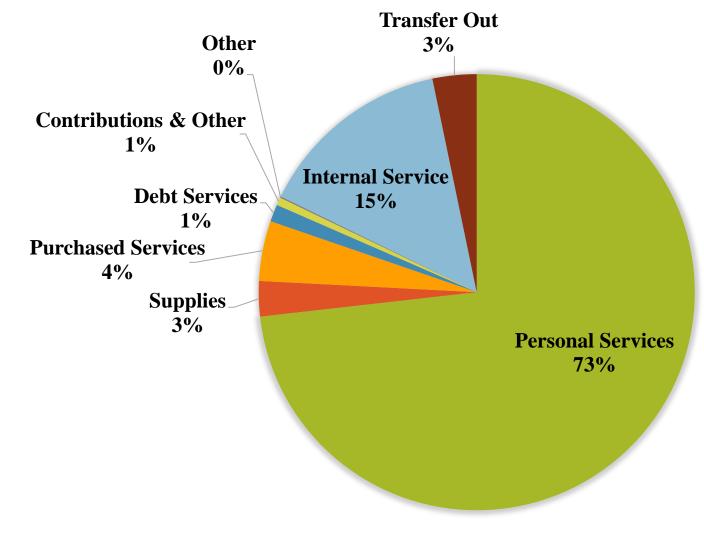


FY2026 Detail General Fund Expenses

Expenses	FY2025 Adopted	FY2026 Proposed		Increase (Decrease)	% Change
Personal Services	\$ 29,958,845	\$ 31,498,933	\$	1,540,088	5.14%
Supplies	\$ 1,107,109	\$ 1,124,321	\$	17,212	1.55%
Purchased Services	\$ 1,815,389	\$ 1,915,730	\$	100,341	5.53%
Debt Services	\$ 313,695	\$ 548,797	\$	235,102	74.95%
Contributions & Other	\$ 250,000	\$ 250,000	\$	_	0.00%
Other	\$ 45,000	\$ 45,000	\$	-	0.00%
Internal Service	\$ 6,128,184	\$ 6,238,960	\$	110,776	1.81%
Transfer Out	\$ 1,196,477	\$ 1,404,477	\$	208,000	17.38%
Total Expense	\$ 40,814,699	\$ 43,026,218	\$	2,211,519	5.42%



FY2026 Detail General Fund Expenses





Public Safety Shortfall without Entitlement Share Revenue

Public Safety Shortfall	\$ 2,888,504
Less Tax Revenue	(\$ 27,878,496)
Total Police & Fire Budgets	\$ 30,767,000
Fire Department Budget	\$ 12,318,105
Police Department Budget	\$ 18,448,895



Upcoming Budget Process

Today

WE ARE HERE

- Presentation of General Fund
- July 1st
 - Work Session full budget presentation
- Additional budget work sessions?
- July 15th *Commission Action*
 - Set public hearing
- August 5th *Commission Action*
 - Conduct public hearing and Adopt or Continue Budget
- August 19th *Commission Action*
 - Adopt Annual Tax Levy